## Year 1: Week 1, Day 3

## Finding 1 more/less than a number

Each day covers one maths topic. It should take you about 1 hour or just a little more.

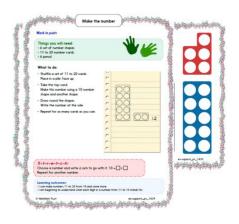
1. Start by reading through the **Learning Reminders**. They come from our *PowerPoint* slides.



Tackle the questions on the Practice Sheet.
 There might be a choice of either Mild (easier) or Hot (harder)!
 Check the answers.




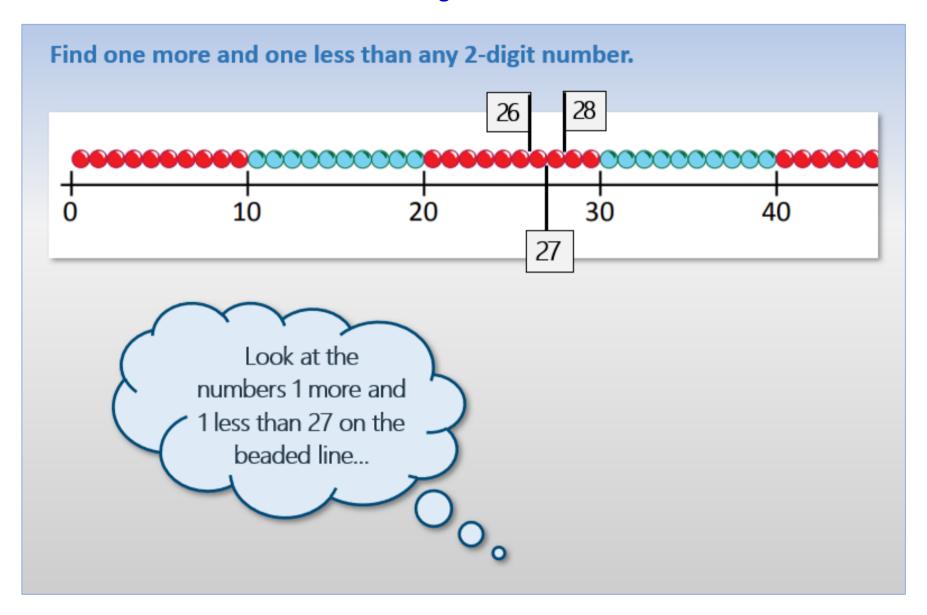
3. Finding it tricky? That's OK... have a go with a grown-up at A Bit Stuck?

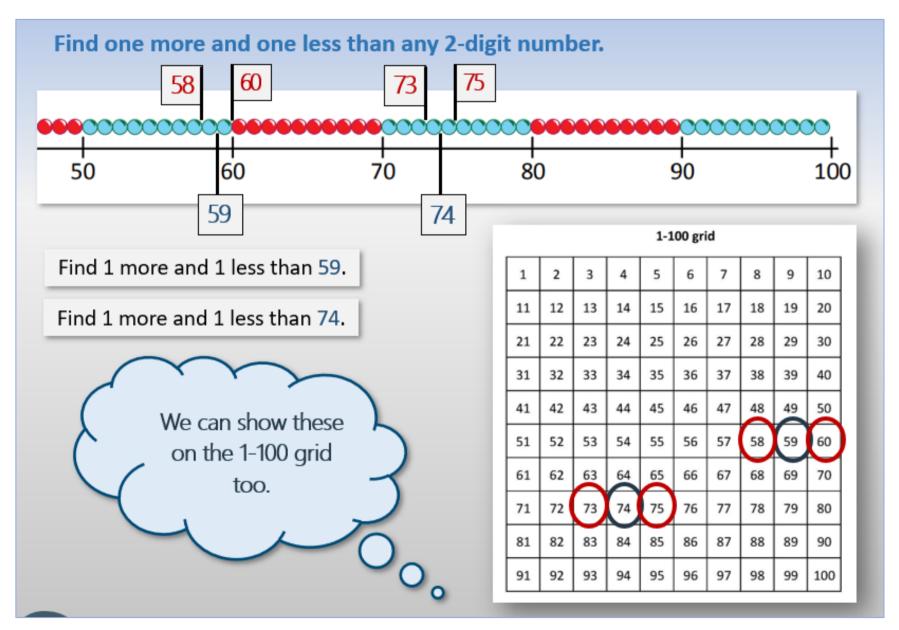


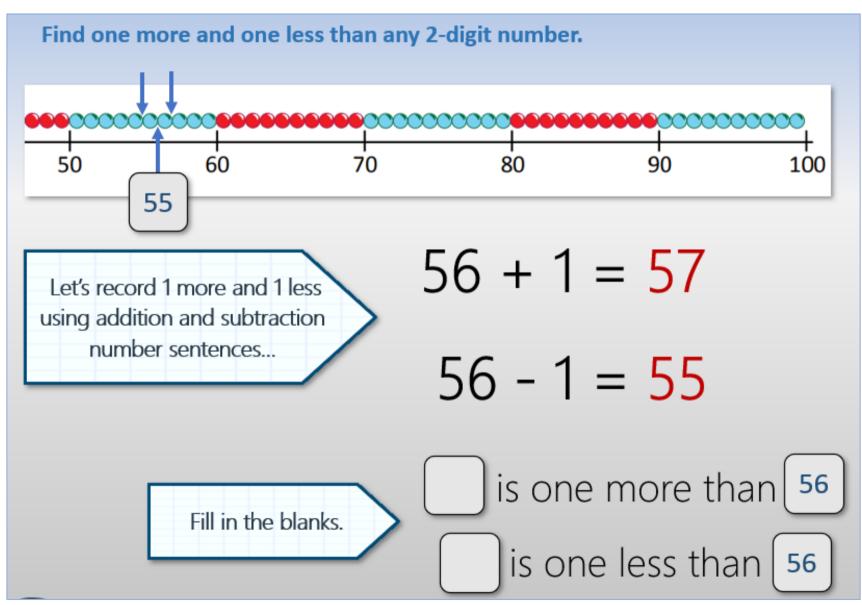
4. Have I mastered the topic? A few questions to **Check your understanding.** 

Fold the page to hide the answers!

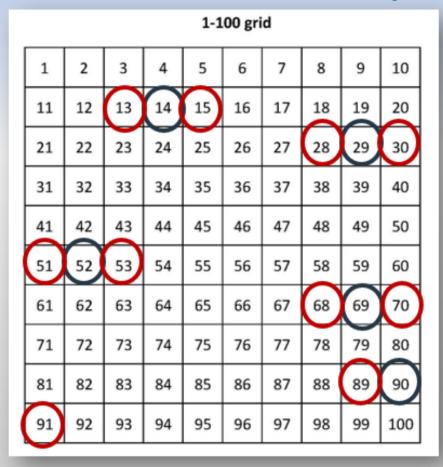








## Find one more and one less than any 2-digit number.



Write a number sentence to describe the 1 more and 1 less facts shown by the ringed numbers.

## Practice Sheet Mild (sheet 1) One more/one less

Find one more and one less than the numbers in the middle column. Write 5 addition and 5 subtraction number sentences to describe your choice of 1 more/1 less relationships.

One less	Number	One more
	12	
	17	
	13	
	20	
	22	
	33	
	48	
	64	
	39	
	50	
	59	
	61	

## Practice Sheet Mild (sheet 2)

## Missing numbers - one more/one less

Look at the number square. There are lots of missing numbers.

Use the numbers one less and one more than the blank squares to work out what the missing numbers are (up to 60).

1	2	3		5	6	7	8	9	
11	12		14	15		17	18		20
	22	23	24	25	26	27		29	
31	32		34	35	36		38	39	40
	42	43		45	46	47	48		50
51		53	54		56	57	58	59	
61	62		64	65	66		68		
71			74	75	76	77			80
	82	83	84	85	86	87		89	
	92	93	94	95	96		98		

# Practice Sheet Hot (sheet 1) Missing numbers - one more/one less

Find one more and one less than the numbers in the middle column. Write 5 addition and 5 subtraction number sentences to describe your choice of 1 more/1 less relationships.

One less	Number	One more
	12	
	17	
	13	
	20	
	22	
	33	
	48	
	64	
	39	
	50	
	59	
	61	

#### Challenge

The number one less than the number I am thinking of is 75. What is my number? The number one more than the number I am thinking of is 69. What is my number? The number one less than the number I am thinking of is 29. What is my number?

© Hamilton Trust

## **Practice Sheet Hot (sheet 2)**

## Missing numbers - one more/one less

Look at the number square. There are lots of missing numbers.

Use the numbers one less and one more than the blank squares to work out what the missing numbers are.

1	2	3		5	6	7	8	9	
11	12		14	15		17	18		20
	22	23	24	25	26	27		29	
31	32		34	35	36		38	39	40
	42	43		45	46	47	48		50
51		53	54		56	57	58	59	
61	62		64	65	66		68		
71			74	75	76	77			80
	82	83	84	85	86	87		89	
	92	93	94	95	96		98		

## **Practice Sheets Answers**

#### One more/one less (mild sheet 1)

One less	Number	One more		
11	12	13		
16	17	18		
12	13	14		
19	20	21		
21	22	23		
32	33	34		
47	48	49		
63	64	65		
38	39	40		
49	50	51		
58	59	60		
60	61	62		

#### Missing numbers - one more/one less (mild sheet 2)

1	2	3	4	5	6	7	8	9	10
11	12	13	14	15	16	17	18	19	20
21	22	23	24	25	26	27	28	29	30
31	32	33	34	35	36	37	38	39	40
41	42	43	44	45	46	47	48	49	50
51	52	53	54	55	56	57	58	59	60
61	62		64	65	66		68		
71			74	75	76	77			80
	82	83	84	85	86	87		89	
	92	93	94	95	96		98		

## **Practice Sheets Answers Continued**

#### One more/one less (hot sheet 1)

One less	Number	One more		
11	12	13		
16	17	18		
12	13	14		
19	20	21		
21	22	23		
32	33	34		
47	48	49		
63	64	65		
38	39	40		
49	50	51		
58	59	60		
60	61	62		

#### Challenge

The number one less than the number I am thinking of is 75. What is my number?

The number one more than the number I am thinking of is 69. What is my number?

The number one less than the number I am thinking of is 29. What is my number?

30

#### Missing numbers - one more/one less (hot sheet 2)

1	2	3	4	5	6	7	8	9	10
11	12	13	14	15	16	17	18	19	20
21	22	23	24	25	26	27	28	29	30
31	32	33	34	35	36	37	38	39	40
41	42	43	44	45	46	47	48	49	50
51	52	53	54	55	56	57	58	59	60
61	62	63	64	65	66	67	68	69	70
71	72	73	74	75	76	77	78	79	80
81	82	83	84	85	86	87	88	89	90
91	92	93	94	95	96	97	98	99	100

© Hamilton Trust

## A Bit Stuck? Tower trios

#### Work in pairs

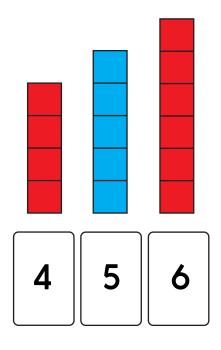
#### Things you will need:

- Lots of cubes (e.g. sugar cubes)/lego bricks etc.
- 1 to 20 number cards



#### What to do:

- Pick a card. Make a tower with that number of cubes.
- Make a tower with one more cube. Find the matching number card.
- Make a tower with one less cube. Find the matching number card.
- · Repeat for other towers.
- · Repeat for as many cards as you can.



#### S-t-r-e-t-c-h:

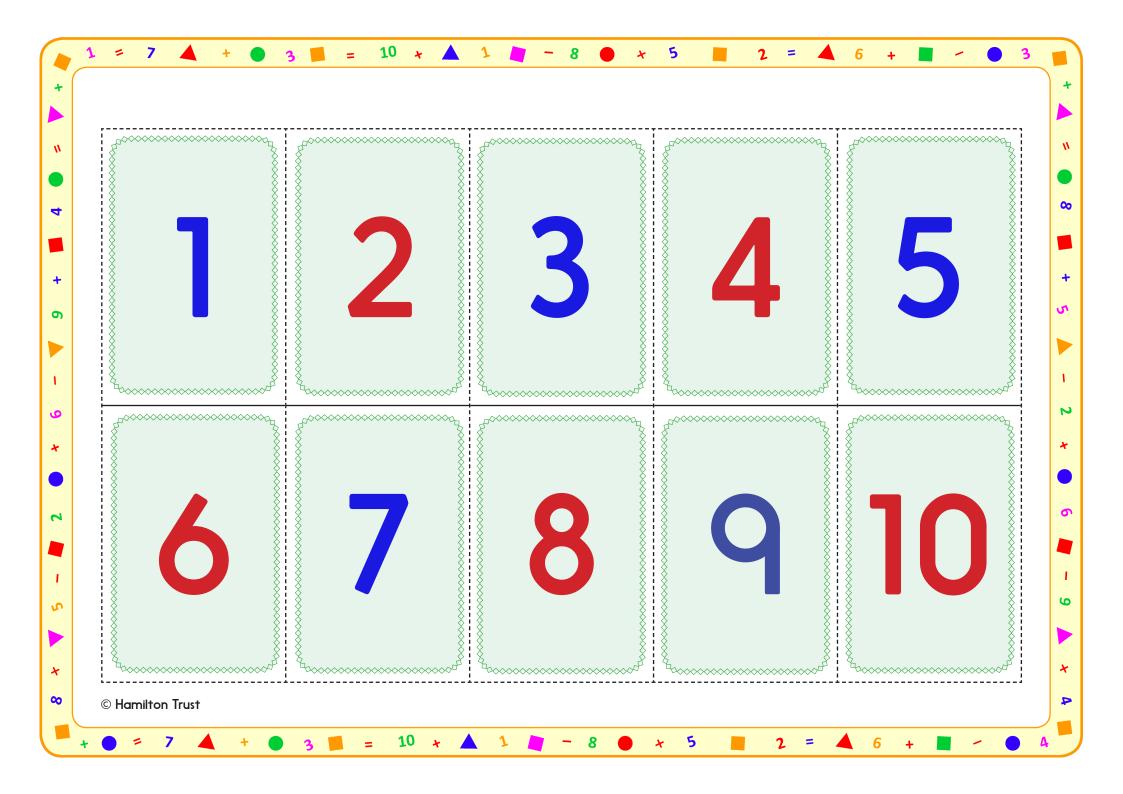
Choose a number card. Find the number that is one more.

Find the number that is one less.

#### Learning outcomes:

- I can find one more and one less than numbers up to 20 using towers of cubes.
- $\cdot$  I am beginning to say the number that is one more and one less than numbers up to 20.

© Hamilton Trust



## Check your understanding Questions

What is the number after...

- (a) 46?
- (b) 59?
- (c) 80?

What is the number before...

- (a) 81?
- (b) 70?
- (c) 39?

Mystery number... I add one to my number and get 75.

What is my number?

Jim takes one away from his number and gets 52.

What is Jim's number?

Fold here to hide answers

## **Check your understanding**

#### **Answers**

What is the number after...

- (a) 46? **47**
- (b) 59? **60**
- (c) 80? **81**

What is the number before...

- (a) 81? 80
- (b) 70? **69**
- (c) 39? 38

Mystery number... I add one to my number and get 75.

What is my number? 74

Jim takes one away from his number and gets 52.

What is Jim's number?. 53